

FLOW MASTER II

CHARACTERISTICS

- FLOW RATE

 REGULATION SYSTEM

 PATENTED TO

 INCREASE THE

 PRECISION OF BOTH

 THE HIGH AND LOW

 FLOW RATES
- WITH OPTICAL SENSOR
- THE FLOW OUTPUT IS NOT INTERRUPTED OR REDUCED EVEN IN THE EVENT OF SATELLITE LOCK
- ALUMINIUM BODY
- WITH BY-PASS THE SATELLITE CAN BE CHANGED WITHOUT SWITCHING OFF THE SYSTEM

VOLUMETRIC FLOW METER AND REGULATOR

The **FLOW MASTER II** is a volumetric flow device that allows constant monitoring of the lubrication carried out.

Since the metering is volumetric, it is all independent from the temperature or viscosity, ensuring accurate monitoring without the need to carry out calibrations or compensations.

The liquid flow inside the metering module moves a "satellite" that describes fixed orbits. Each orbit is detected by an optical sensor that transmits the signal to a monitoring device. The operator can read the number of litres of oil dispensed per minute or the number of revolutions per minute directly on the FACT Controller display or on the monitor of a PLC.



FLOWMASTER II is available both in the version with by-pass and without by-pass.


HOW THE BY-PASS SYSTEM ALLOWS A FLOWMASTER MODULE TO BE REPLACED WITHOUT INTERRUPTING THE SYSTEM

APPLICATIONS

- PAPER MILLS
- RECIRCULATIO N SYSTEMS


HOT-SWAP MODULES With BY-PASS ENABLED

The system allows the by-pass to be enabled in order to be able to replace the product module easily without needing to interrupt lubrication.



By-pass DISABLED





By-pass ENABLED

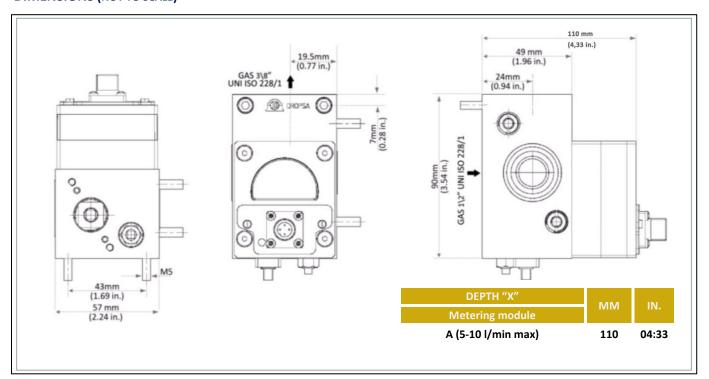


FLOW MASTER II

TECHNICAL INFORMATION

BASES AND METERING MODULES				
Fluid maximum viscosity	1000 cSt (4628 SUS)			
Operating temperature	0 °C ~ +60 °C (32 °F ~ +140 °F)			
Minimum pressure	6 bar (88.2 p.s.i.)			
Maximum pressure	20 bar (294 p.s.i.)			
Base threads	- Inlet G"1/2 UNI-ISO 228/1 - Outlet G" 3/8 UNI-ISO 228/1			
Gaskets	O-ring in Viton			
Bases and modules	Aluminium			
Cover	Transparent polyamide/PET			
Maximum distance between a flow meter and the Electronic Control Equipment	500 metres (547 yards) We recommend using shielded wire			
OPTICAL SENSOR				
Maximum output current	40 mA			
Voltage	12-24Vdc			
Maximum switching frequency	40 Hz			
Outlets	NPN or PNP			
Protection degree	IP 65			
Temperature	0°C ~ +60 °C (32 °F ~ + 140 °F)			

DIMENSIONS (NOT TO SCALE)



ORDER INFORMATION

VERSION (base – metering module – optical sensor)	MODULE	RANGE	CODES
WITHOUT BYPASS	A (5-10 I)	0.25 - 5 LPM	1525701
WITH BYPASS	A (5-10 I)	0.25 - 5 LPM	1525700

Distributor Info:

C2200PE WK 31/19 Dropsa products can be purchased at Dropsa branches and authorised distributors. Go to www.dropsa.com/contact or write to sales@dropsa.com